Least squares dynamics in Newton-Krylov Model Predictive Control

Knyazev, A.; Malyshev, A. TR2017-065 May 2017

Abstract

Newton-Krylov methods for nonlinear Model Predictive Control are pioneered by Ohtsuka under the name "C/GMRES". Ohtsuka eliminates a system state over the horizon from Karush-Kuhn-Tucker stationarity conditions of a Lagrangian using equations of system dynamics. We propose instead using least squares to fit the state to the dynamics and some constraints on the state, if they are inconsistent. Correspondingly modified Newton-Krylov methods are described. Numerical tests demonstrate workability of our modification.

American Control Conference (ACC)

This work may not be copied or reproduced in whole or in part for any commercial purpose. Permission to copy in whole or in part without payment of fee is granted for nonprofit educational and research purposes provided that all such whole or partial copies include the following: a notice that such copying is by permission of Mitsubishi Electric Research Laboratories, Inc.; an acknowledgment of the authors and individual contributions to the work; and all applicable portions of the copyright notice. Copying, reproduction, or republishing for any other purpose shall require a license with payment of fee to Mitsubishi Electric Research Laboratories, Inc. All rights reserved.

Copyright © Mitsubishi Electric Research Laboratories, Inc., 2017 201 Broadway, Cambridge, Massachusetts 02139

Least squares dynamics in Newton-Krylov Model Predictive Control

Andrew Knyazev¹ and Alexander Malyshev²

Abstract— Newton-Krylov methods for nonlinear Model Predictive Control are pioneered by Ohtsuka under the name "C/GMRES". Ohtsuka eliminates a system state over the horizon from Karush-Kuhn-Tucker stationarity conditions of a Lagrangian using equations of system dynamics. We propose instead using least squares to fit the state to the dynamics and some constraints on the state, if they are inconsistent. Correspondingly modified Newton-Krylov methods are described. Numerical tests demonstrate workability of our modification.

I. INTRODUCTION

The paper is concerned with Model Predictive Control (MPC), see, e.g., [1], [2], [3], [4], for cases, where a model of a state of a system dynamics contradicts to some state constrains, making MPC infeasible. The contradictions may appear, e.g., from uncertainties and inaccuracies. We propose using least squares to fit the state to both the dynamics and the contradicting constraints, within a framework of Newton-Krylov methods for nonlinear MPC (NMPC), pioneered by Ohtsuka [5] for numerical solution of the MPC problems.

As an illustrating example (also used in our numerical tests), let us consider a continuous dynamical system where the state automatically satisfies an equality constraint, e.g., the state is on a smooth manifold, e.g., a sphere in [6]. Discretized dynamical models, used for state prediction over a finite MPC horizon, approximate the continuous model and may not exactly satisfy the state equality constraint of the continuous case. When the predictive horizon is long, the predicted trajectories may deviate far from the manifold determined by the equality constraint. In [6], we propose solving optimal control problems over smooth manifolds by using the so-called "structure preserving integration methods" [7] within the Ohtsuka's method [5], [8], [9].

In the present work, we introduce a new prediction technology, aimed at removing the inconsistency of the state dynamics with some equality constraint on the state, by means of the least squares. In our inner-outer approach, the inner layer is the least squares fit of the state to the dynamics and the inconsistent constraints on the state, while the outer layer is NMPC solved by the Newton-Krylov methods of Ohtsuka.

We formulate a theoretical framework of two-level MPC, develop a numerical method similar to Ohtsuka's method, and show numerical results for a test minimum-time problem describing motion on a unit sphere with constrained controls.

alexander.malyshev@uib.no

II. LEAST SQUARES DYNAMICS IN CONTINUOUS MPC

MPC determines a control input u(t) by solving a prediction model on a finite horizon [t, t + T]. We consider a modified, using unknown disturbance vectors η_f and η_g , variant of the prediction model from [6], where the control $u(\tau)$ and a parameter vector p minimize

$$\min_{u,p} J(u,p),\tag{1}$$

the performance index

$$J(u,p) = \phi(x(\tau),p)|_{\tau=t+T} + \int_{t}^{t+T} L(\tau,x(\tau),u(\tau),p)d\tau$$

subject to uncertain model dynamics

$$\frac{dx}{d\tau} = f(\tau, x(\tau), u(\tau), p) + \eta_f, \quad \tau \in [t, t+T], \quad (2)$$

uncertain constraint on the state

$$g(\tau, x(\tau), u(\tau), p) + \eta_g = 0, \quad \tau \in [t, t+T],$$
 (3)

and the following certain constraints

$$x(\tau)|_{\tau=t} = x(t), \tag{4}$$

$$C(\tau, x(\tau), u(\tau), p)|_{\tau \in [t, t+T]} = 0,$$
(5)

$$\psi(x(\tau), p)|_{\tau=t+T} = 0.$$
 (6)

The initial value $x(\tau)|_{\tau=t}$ for the time-dependent differential equation (2) is the current state vector x(t) of the dynamic system. The control vector $u = u(\tau)$, which solves the prediction problem, is used as an input to control the dynamic system at time t. The components of the vector p(t) are parameters of the system.

The generally nonlinear equation (2) exactly describes the model system dynamics, while the generally nonlinear constraint (3) is also exact. But the disturbance vectors η_f and η_g are unknown and, if dropped, may result in inconsistency for arbitrary u and p, thus leading to an infeasible MPC problem. Assuming the vector-functions u and p fixed, the disturbance vectors η_f and η_g can be minimized with respect to the function x over the horizon via least squares, i.e.

 $\min_{x} S(x),$

where

$$S(x) = \|f(\tau, x(\tau), u(\tau), p) - dx/d\tau\|_{f}^{2}$$

(7)

+
$$||g(\tau, x(\tau), u(\tau), p)||_{g}^{2}$$
,

and $\|\cdot\|_f$ and $\|\cdot\|_g$ are functional norms, e.g., based on the weighted L_2 norm of a function h as $\|h\|_{W^{-1}}^2 = \int h^T(\tau)W^{-1}(\tau)h(\tau)d\tau$ with the weight matrix $W^{-1}(\tau)$. We note that the solution $x(\tau)$ over the horizon $\tau \in [t, t+T]$ has the given fixed initial, when $\tau = t$, value x(t).

^{*}The work of the second author has been supported by MERL

¹Andrew Knyazev is with Mitsubishi Electric Research Laboratories (MERL) 201 Broadway, 8th floor, Cambridge, MA 02139, USA. knyazev@merl.com, www.merl.com/people/knyazev

²Alexander Malyshev is with University of Bergen, Department of Mathematics, PB 7803, 5020 Bergen, Norway

III. RELAXED DYNAMICS ALTERNATING MINIMIZATION

Our discussion in §II motivates relaxing (2) and (3) by simply adding the term S(x) minimized in (7) to the performance index J(u, p) to be minimized in (1), i.e.

$$\min_{u,p,x} J(u,p) + S(x), \tag{8}$$

subject to only the certain constraints, i.e. (4), (5), and (6).

Explicitly adding x to the set of minimization variables in (8), may add computation costs to perform minimization, compared to the original setup (1). A well known idea of alternating minimization, see, e.g., [10], may reduce computations by iteratively minimizing J(u, p) + S(x) alternatively and separately with respect to u, p and with respect to x.

One can interpret such an alternating minimization as innerouter approach, where the inner layer is the least squares fit (7) of the state to the dynamics and the inconsistent constraints on the state, while the outer layer is NMPC minimization (1), solved iteratively. Newton-Krylov methods of Ohtsuka [5], [9] are examples of interest of iterative minimization (1) of the performance index. In the next section, we describe in the discrete case, how the original setup from [5], where (2) and (3) are treated as exact certain constraints, can be modified to substitute the least squares minimization (7) for (2) and (3), formulating the discrete Karush-Kuhn-Tucker (KKT) necessary conditions of (1) with the relaxed dynamics.

IV. LEAST SQUARES DISCRETE DYNAMICS IN KKT

Continuous formulation of the finite horizon prediction problem stated above can be discretized on a uniform time grid over the horizon [t, t + T] partitioned into N equal time steps of size $\Delta \tau$, and the time-continuous vector functions $x(\tau)$ and $u(\tau)$ are sampled at the grid points τ_i , $i = 0, 1, \ldots, N$ and denoted by the indexed values x_i and u_i respectively. The integral of the performance cost J over the horizon is approximated by means of the rectangular quadrature rule. The time derivative of the state vector is approximated by the forward difference formula.

Before deriving the Euler equations for the NMPC formulation, we discretize x in the least squares minimization (7),

$$\min_{x_1, x_2, \dots, x_N} \sum_{i=0}^{N-1} \| (x_{i+1} - x_i) / \Delta \tau - f(\tau_i, x_i, u_i, p) \|_{W_f^{-1}}^2 \\ + \| g(\tau_{i+1}, x_{i+1}, u_{i+1}, p) \|_{W_g^{-1}}^2,$$

keeping the first component $x_0 = x(t)$ fixed, where $\|\cdot\|_{W^{-1}}$ denote weighted, using a matrix W, 2-norms of vectors.

When the disturbances η_f and η_g are of random nature, the covariance matrices W_f and W_g may be available. In our test examples in §VI, we use the covariance matrices of the form $W_f = \alpha^{-1}I$ and $W_g = \beta^{-1}I$ with $\alpha = 1$ and a suitable scalar $\beta > 0$, with I being the identity matrix.

For convenience, we introduce the block bidiagonal matrix

$$B = \frac{1}{\Delta \tau} \begin{pmatrix} I & & \\ -I & I & \\ & \ddots & \ddots \\ & & -I & I \end{pmatrix}$$

and the vectors

Ì

$$R = B \begin{bmatrix} x_1 \\ x_2 \\ \vdots \\ x_N \end{bmatrix} - \begin{bmatrix} f(\tau_0, x_0, u_0, p) + x_0 / \Delta \tau \\ f(\tau_1, x_1, u_1, p) \\ \vdots \\ f(\tau_{N-1}, x_{N-1}, u_{N-1}, p) \end{bmatrix},$$
$$G = \begin{bmatrix} g(\tau_1, x_1, u_1, p) \\ g(\tau_2, x_2, u_2, p) \\ \vdots \\ g(\tau_N, x_N, u_N, p) \end{bmatrix}.$$

In this notation, the discrete version of the least squares minimization (7) takes the following form,

$$\min_{x} R^T W_f^{-1} R + G W_g^{-1} G.$$

The gradients with respect to x of the vectors G and R equal

$$\nabla G = \begin{bmatrix} \nabla_x g(\tau_1, x_1, u_1, p) \\ \nabla_x g(\tau_2, x_2, u_2, p) \\ \vdots \\ \nabla_x g(\tau_N, x_N, u_N, p) \end{bmatrix},$$

$$\nabla R = B - \begin{bmatrix} 0 \\ \nabla_x f(\tau_1, x_1, u_1, p) & 0 \\ \nabla_x f(\tau_2, x_2, u_2, p) & 0 \\ \vdots \\ \nabla_x f(\tau_{N-1}, x_{N-1}, u_{N-1}, p) & 0 \end{bmatrix}.$$

Hence the solution x_i , i = 1, ..., N, of the discrete least squares minimization satisfies the equation

$$(\nabla R)^T W_f^{-1} R + (\nabla G)^T W_g^{-1} G = 0.$$
(9)

The discretized optimal control problem NMPC is then formulated as follows:

$$\min_{u_i,p} \left[\phi(x_N, p) + \sum_{i=0}^{N-1} L(\tau_i, x_i, u_i, p) \Delta \tau \right]$$

subject to the system (9) for x_i and the equality constraints

$$C(\tau_i, x_i, u_i, p) = 0, \quad i = 0, 1, \dots, N - 1,$$
 (10)

$$\psi(x_N, p) = 0. \tag{11}$$

Necessary optimality conditions for the discretized finite horizon problem can be derived by means of the discrete Lagrangian function

$$\mathcal{L}(X,U) = \phi(x_N, p) + \sum_{i=0}^{N-1} L(\tau_i, x_i, u_i, p) \Delta \tau + \lambda_0^T [x_0 - x(t)] + [\lambda_1^T \dots \lambda_N^T] [(\nabla R)^T W_f^{-1} R + (\nabla G)^T W_g^{-1} G] \Delta \tau + \sum_{i=0}^{N-1} \mu_i^T C(\tau_i, x_i, u_i, p) \Delta \tau + \nu^T \psi(x_N, p),$$

where we gather the variables into vectors $X = [x_i \ \lambda_i]^T$, $i = 0, 1, \dots, N$, and $U = [u_i \ \mu_i \ \nu \ p]^T$, $i = 0, 1, \dots, N-1$.

Here, $\lambda = [\lambda_1^T \dots \lambda_N^T]^T$ is the costate vector, and μ is the Lagrange multiplier vector associated with the constraint (10). The terminal constraint (11) is relaxed by the aid of the Lagrange multiplier ν .

Calculating the derivatives of the Lagrangian \mathcal{L} we obtain the necessary optimality KKT conditions, $\mathcal{L}_{\lambda_i} = 0$, $\mathcal{L}_{x_i} = 0$, $i = 0, 1, \ldots, N$, $\mathcal{L}_{u_j} = 0$, $\mathcal{L}_{\mu_j} = 0$, $i = 0, 1, \ldots, N - 1$, $\mathcal{L}_{\nu_k} = 0$, $\mathcal{L}_{p_l} = 0$.

We further convert the KKT conditions into a nonlinear equation F[U, x, t] = 0, where the vector U combines the control input u, the Lagrange multiplier μ , the Lagrange multiplier ν , and the parameter p, all in one vector:

$$U(t) = [u_0^T, \dots, u_{N-1}^T, \mu_0^T, \dots, \mu_{N-1}^T, \nu^T, p^T]^T.$$

The vector argument x in F[U, x, t] denotes the current measured or estimated state vector, which serves as the initial vector x_0 in the following procedure, which eliminates the state variables x_i and costate variables λ_i .

Having the current state x₀, measured or estimated, we compute x_i, i = 1, 2..., N, by solving least squares equations (9) instead of the forward Euler method x_{i+1} = x_i + f(τ_i, x_i, u_i, p)Δτ of [5].

Then compute the costates λ_i , $i = N, N-1, \dots, 1$, from the system of linear equations

$$\frac{\partial \mathcal{L}}{\partial x}(X,U) = 0.$$

The value λ_N is defined by the differentiation of the term $\nu^T \psi(x_N, p)$ with respect x.

90

2) Calculate F[U, x, t], using just obtained x_i and λ_i , as

$$F[U, x, t] = \begin{bmatrix} \frac{\partial \mathcal{L}}{\partial u_0}(X, U) \\ \vdots \\ \frac{\partial \mathcal{L}}{\partial u_i}(X, U) \\ \vdots \\ \frac{\partial \mathcal{L}}{\partial u_{N-1}}(X, U) \\ C(\tau_0, x_0, u_0, p) \Delta \tau \\ \vdots \\ C(\tau_i, x_i, u_i, p) \Delta \tau \\ \vdots \\ C(\tau_{N-1}, x_{N-1}, u_{N-1}, p) \Delta \tau \\ \psi(x_N, p) \\ \frac{\partial \mathcal{L}}{\partial p}(X, U) \end{bmatrix}.$$

The equation with respect to the unknown vector U(t)

$$F[U(t), x(t), t] = 0$$
(12)

gives the required necessary optimality conditions.

Ohtsuka in [5] proposes solving (12) using Newton-Krylov methods applied a forward-difference approximation to the Jacobian F_U as described in [11]. In the next section, we repeat the necessary details, following [5], [9], [12], only slightly modified to take into account the relaxed dynamics.

V. NEWTON-KRYLOV METHODS TO SOLVE KKT

Let us assume that the dynamic system, which is controlled with the MPC approach, is sampled on a uniform time grid $t_j = j\Delta t, j = 0, 1, ...$ and denote $x_j = x(t_j)$. Equation (12) must be solved at each time step t_j online on the controller board, which is the most computationally challenging part of an NMPC implementation for systems with fast dynamics.

The nonlinear equation $F[U_j, x_j, t_j] = 0$ with respect to the unknown variables U_j approximating $U(t_j)$ is equivalent to the following equation

$$F[U_j, x_j, t_j] - F[U_{j-1}, x_j, t_j] = b_j$$

where

$$b_j = -F[U_{j-1}, x_j, t_j].$$
 (13)

Using a small scalar h > 0, which is, in general, different from the time steps Δt and $\Delta \tau$, we introduce, as, e.g., in [11], the forward difference operator

$$a_j(V) = (F[U_{j-1} + hV, x_j, t_j] - F[U_{j-1}, x_j, t_j])/h \quad (14)$$

approximating the derivative $F_U[U_{j-1}, x_j, t_j](V)$ along the direction V. We remark that the equation $F[U_j, x_j, t_j] = 0$ is equivalent to the operator equation $a_j(\Delta U_j/h) = b_j/h$, where $\Delta U_j = U_j - U_{j-1}$.

Let us introduce an $m \times m$ matrix A_j with the columns $A_j e_k$, $k = 1, \ldots, m$, defined by the formula $A_j e_k = a_j(e_k)$, where m is the dimension of the vector U and e_k denotes the k-th column of the $m \times m$ identity matrix. The matrix A_j is an O(h) approximation of the Jacobian matrix $F_U[U_{j-1}, x_j, t_j]$, which is symmetric by Theorem 1.

Theorem 1: The Jacobian matrix $F_U[U, x, t]$ is symmetric. *Proof:* The equation $\mathcal{L}_X(X, U) = 0$ is solvable with respect to X due to the solvability of the least squares minimization for x_i and a system of linear equations for λ_i . The rest of the proof is identical to that in [12] for the case of the exact dynamics and is provided here for completeness.

Let us denote the solution to $\mathcal{L}_X(X, U) = 0$ by X = g(U). Then $F[U] = \mathcal{L}_U(g(U), U)$ and

$$F_U = \mathcal{L}_{UU}(g(U), U) + \mathcal{L}_{UX}(g(U), U)g_U$$

Differentiation of the identity $\mathcal{L}_U(g(U), U) = 0$ with respect to U gives the identity

$$\mathcal{L}_{UU}(g(U), U) + \mathcal{L}_{UX}(g(U), U)g_U(U) = 0.$$

Differentiation of the identity $\mathcal{L}_X(g(U), U) = 0$ with respect to U gives the identity

$$\mathcal{L}_{XU}(g(U), U) + \mathcal{L}_{XX}(g(U), U)g_U(U) = 0.$$

Hence $g_U = -\mathcal{L}_{XX}^{-1}(g(U), U)\mathcal{L}_{XU}(g(U), U)$ and

$$F_{U}[U] = \mathcal{L}_{UU}(g(U), U)$$
(15)
- $\mathcal{L}_{UX}(g(U), U) \mathcal{L}_{XX}^{-1}(g(U), U) \mathcal{L}_{XU}(g(U), U),$

which is called the Schur complement of the symmetric Hessian matrix of \mathcal{L} at the point (X, U) = (g(U), U). The Schur complement of any symmetric matrix is symmetric.

Suppose that an approximate solution U_0 to the equation $F[U_0, x_0, t_0] = 0$ is available. Finding sufficiently accurate approximation U_0 is crucial for success of Newton-like methods and search for it is usually a challenging operation. However, we omit descriptions of suitable methods for finding the starting value U_0 here because it is unrelated to, although needed for, the "warm-start" procedure described below.

The first block entry of U_0 is taken as the input control u_0 at the state x_0 . The next state $x_1 = x(t_1)$ is measured by sensors or estimated.

At the time t_j , j > 1, we have the state x_j and the vector U_{j-1} from the previous time t_{j-1} . Our goal is to solve the following equation with respect to V:

$$a_j(V) = b_j/h. \tag{16}$$

Then we set $\Delta U_j = hV$, $U_j = U_{j-1} + \Delta U_j$ and choose the first block component of U_j as the control u_j . The next system state $x_{j+1} = x(t_{j+1})$ is measured by sensors or estimated.

A direct way to solve the operator equation (16) is forming the matrix A_j explicitly and then solving the system of linear equations $A_j \Delta U_j = b_j$; e.g., by the Gaussian elimination.

A faster alternative is solving (16) by Krylov iterative methods (such as GMRES [5], [11], or MINRES [13], possibly with preconditioning [12]), where the operator $a_j(V)$ is used without explicit construction of the matrix A_j ; cf., [5], [11]. Krylov methods, applied to a finite difference approximation (14) of a Jacobian, are call "Newton-Krylov methods" in [11].

VI. PROOF OF CONCEPT NUMERICAL EXAMPLE

We numerically simulate a minimum-time motion from an initial state x_0 to a terminal state x_f over the unit twodimensional sphere in \mathbb{R}^3 . The system dynamics is governed by the system of ordinary differential equations

$$\dot{x} = \begin{bmatrix} 0 & 0 & \cos u \\ 0 & 0 & \sin u \\ -\cos u & -\sin u & 0 \end{bmatrix} x,$$

where the control input u is subject to the inequality constraint $|u-c| \le r$, which we relax with the equality constraint

$$(u-c)^2 + u_d^2 - r^2 = 0.$$

The variable u_d is fictitious and controlled by the scalar w_d introduced below.

The cost function is $J = p - \int_t^{t_f} w_d u_d$, where $p = t_f - t$ is the time to destination, and w_d is a small positive constant.

We choose the receding horizon coinciding with the interval $[t, t_f]$. The horizon is parameterized by the dimensionless time $\tau \in [0, 1]$ by means of the linear mapping $\tau \to t + \tau p$. The normalized interval [0, 1] is partitioned uniformly into the grid $\tau_i = i\Delta\tau$, $i = 0, 1, \ldots, N$, with the step size $\Delta\tau = 1/N$. The discretized variables include the state x_i and costate λ_i , the control input u_i and slack variable $u_{d,i}$, the Lagrange multipliers μ_i and ν , the parameter p.

The uncertain predictive model of the dynamical system on the receding horizon is the forward Euler method

$$\frac{x_{i+1} - x_i}{p\Delta\tau} = A(u_i)x_i,\tag{17}$$

where

$$A(u_i) = \begin{bmatrix} 0 & 0 & \cos u_i \\ 0 & 0 & \sin u_i \\ -\cos u_i & -\sin u_i & 0 \end{bmatrix}.$$

The truncation error of the Euler methods is the disturbance η_f in (2). We remark that η_f is not random here and highly correlated with the state function $x(\tau)$.

It is directly verified that the continuous system dynamics $\dot{x} = A(u)x$ satisfies the equality constraint on the state $x_i^T x_i - 1 = 0$, i = 1, ..., N. Hence the constraint (5) has $g(x_i) = x_i^T x_i - 1$ and $\eta_g = 0$. The goal of the least squares minimization is to satisfy the constraint (5) "softly." We note that for this test problem it is possible to satisfy the state constraint $x_i^T x_i - 1 = 0$ exactly by projecting x_{i+1} onto the unit sphere after every step of (17); see, e.g., [6].

Yet another way in this example to satisfy the equality constraint $x_i^T x_i - 1 = 0$ is to use the so-called exponential integrator $x_{j+1} = \exp(A(u_j)x_j)$, which preserves the norm $||x_j||_2$. We use this exponential integrator for numerical simulation of the system dynamics replacing measurements.

The discretized cost function is

$$J = p\left(1 - \Delta \tau w_d \sum_{i=0}^{N-1} u_{d_i}\right)$$

We choose our least squares approximation of the state x_i , with the fixed initial value x_0 and a scalar parameter $\beta \ge 0$,

$$\min_{x_i} \sum_{i=1}^{N} \|x_i - x_{i-1} - \Delta \tau p A(u_{i-1}) x_{i-1}\|_2^2 + \beta^2 |x_i^T x_i - 1|^2.$$
(18)

The parameter β determines the force of satisfying the equality constraint $x_i^T x_i - 1 = 0$: the larger the constant β the larger the enforcement.

The least squares minimization problem is equivalent to the system of nonlinear equations

$$\begin{pmatrix}
B^T B + 2\beta^2 \begin{bmatrix}
(x_1^T x_1 - 1)I & & \\ & \ddots & \\ & & (x_N^T x_N - 1)I
\end{bmatrix}
\begin{pmatrix}
x_1 \\ \vdots \\ x_N
\end{bmatrix}
- \begin{bmatrix}
(\Delta \tau p A(u_0) + I) x_0 \\
0 \\
\vdots \\
0
\end{bmatrix} = S(x, u, p) = 0,$$

where

$$B = \begin{bmatrix} I & & & \\ -\Delta \tau p A(u_1) - I & I & & \\ & \ddots & \ddots & \ddots & \\ & & -\Delta \tau p A(u_{N-1}) - I & I \end{bmatrix}.$$

The corresponding discrete Lagrangian function then has

the following form

$$\mathcal{L} = p \left(1 - \Delta \tau w_d \sum_{i=0}^{N-1} u_{d,i} \right) + \lambda^T S(x, u, p) + \sum_{i=0}^{N-1} \mu_i^T [(u_i - c)^2 + u_{d,i}^2 - r^2] + \nu^T (x_N - x_f).$$

The costate λ satisfies the formula

$$\lambda = \begin{bmatrix} \lambda_1 \\ \vdots \\ \lambda_N \end{bmatrix} = (B^T B + 2\beta^2 D)^{-1} \begin{bmatrix} 0 \\ \vdots \\ 0 \\ -\nu \end{bmatrix},$$

where C is the block diagonal matrix given by

$$D = \operatorname{blockdiag}\{(x_i^T x_i - 1)I + 2x_i x_i^T\}.$$

The function $F(U, x_0, t)$, where

$$U = [u_0, \dots, u_{N-1}, u_{d,0}, \dots, u_{d,N-1}, \mu_0, \dots, \mu_{N-1}, \nu, p]^T,$$

has the following rows from the top to bottom:

$$2\begin{bmatrix} \mu_{0}(u_{0}-c) \\ \vdots \\ \mu_{N-1}(u_{N-1}-c) \end{bmatrix} - \Delta \tau p(B\lambda)^{T} \begin{bmatrix} A'(u_{0})x_{0} \\ \vdots \\ A'(u_{N-1})x_{N-1} \end{bmatrix} \\ - \Delta \tau p \begin{bmatrix} 0 \\ A'(u_{1})\lambda_{1} \\ \vdots \\ A'(u_{N-1})\lambda_{N-1} \end{bmatrix}^{T} (Bx);$$

$$2\begin{bmatrix} \mu_{0}u_{d,0} \\ \vdots \\ \mu_{N-1}u_{d,N-1} \end{bmatrix} - \Delta \tau pw_{d} \begin{bmatrix} 1 \\ \vdots \\ 1 \end{bmatrix};$$

$$\begin{bmatrix} (u_{0}-c)^{2} + u_{d,i}^{2} - r^{2} \\ \vdots \\ (u_{N-1}-c)^{2} + u_{d,N-1}^{2} - r^{2} \end{bmatrix};$$

$$x_{N} - x_{f};$$

$$1 - \Delta \tau w_{d} \sum^{N-1} u_{d,i} - \Delta \tau (B\lambda)^{T} \begin{bmatrix} A(u_{0})x_{0} \\ \vdots \end{bmatrix}$$

$$1 - \Delta \tau w_d \sum_{i=0}^{n} u_{d,i} - \Delta \tau (B\lambda)^T \begin{bmatrix} \vdots \\ A(u_{N-1})x_{N-1} \end{bmatrix}^T \\ - \Delta \tau \begin{bmatrix} 0 \\ A(u_1)\lambda_1 \\ \vdots \\ A(u_{N-1})\lambda_{N-1} \end{bmatrix}^T (Bx).$$

The example is chosen here for historical reasons—one of tests from our prior work [6]. It is not the most beneficial one illustrating effectiveness of the proposed least squares fit of the state with uncertain dynamics and constraints over the horizon, because in this example the state constraint to the sphere can in practice be actually certain, and satisfied with high accuracy by other means; e.g., [6]. The role of this example is a *proof of concept*.

Remark. A very important circumstance arises in the problems with the state constraints derived from the system dynamics. The number of terminal constraints must be reduced to the dimension of the smooth manifold determined by the equality constraint on the state. In our case, the dimension of the sphere equals 2, and, therefore, the Lagrange multiplier ν must contain only 2 components instead of 3. In our MATLAB implementation, we keep the components of ν corresponding to the x and y coordinates of the terminal state, but the last component of the right-hand side in the equation for the costate is set to zero. If the above described reduction of the terminal constraint is not fulfilled, then the subsequent computations lead to singular Jacobians in the Newton-type iterations.

VII. NUMERICAL RESULTS

We perform several preliminary numerical experiments in MATLAB with the test problem from § VI. Problem (18) is solved by the MATLAB function lsqnonlin for nonlinear least squares problems. The operator equation (16) is solved by the gmres function of MATLAB. The relative error tolerance for the GMRES iterations is $tol = 10^{-5}$. The number of grid points on the horizon is N = 10, the sampling time of the simulation is $\Delta t = 1/200$, and $h = 10^{-8}$.

Other constants are as follows: c = 0.5, r = 0.1, $w_d = 0.005$, $\beta = 10$.

The initial value for U_0 is computed by the MATLAB function fsolve, which finds a solution to nonlinear equations by Newton-type methods. We note that finding good initial approximation for fsolve may be non-trivial.

The trajectory satisfying the system dynamics $\dot{x} = A(u)x$ has been computed by the simple exponential integrator $x_{j+1} = \exp(A(u_j)x_j)$ substituting the measurements.

Figure 1 shows the computed trajectory (x, y, z) on the sphere for the test example. Figure 2 left panel shows the (x, y)-projection of the computed trajectory. Figure 2 right panel shows the input control variable with the constraints. Figure 3 displays the number of GMRES iterations at the grid points. Finally, Figure 4 displays the 2-norm of the residual function F[U] that is supposed to vanish.

Since our implementation is not optimized, we do not provide the timing. However, we note that computations by the function lsqnonlin are relatively time consuming. We also observe numerically that a successful execution of Newton-type iterations requires solution of the least squares minimization problem with sufficiently high accuracy.

Comparison with other relevant numerical methods based on, e.g., multiple shooting [8] is a subject for future research.

CONCLUSIONS

A novel concept of least squares relaxation of state dynamics and some constraints in NMPC calculations of control over the horizon is proposed via alternating minimization and implemented in Newton-Krylov iterative methods. Numerical results for a proof of concept example demonstrate feasibility of computer implementations of the proposed technology. Future research is needed to design numerically efficient algorithms and to test our techniques for large uncertainties.

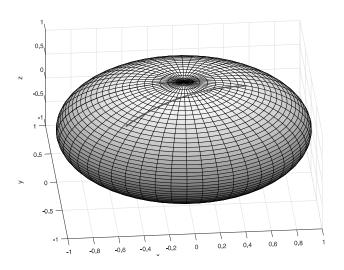


Fig. 1. Computed trajectory

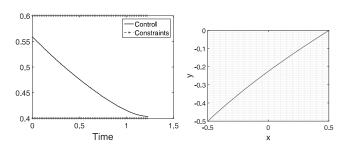


Fig. 2. (x, y)-projection of the trajectory (left) and control u (right)

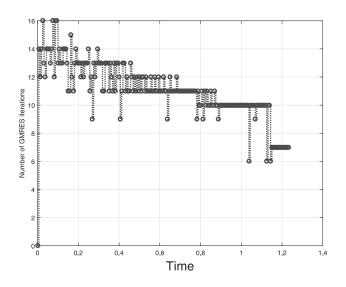


Fig. 3. The number of GMRES iterations

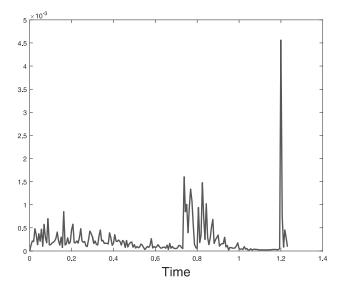


Fig. 4. 2-norm of the residual F[U]

REFERENCES

- E. F. Camacho and C. Bordons, *Model predictive control*, 2nd ed. Heidelberg, Germany: Springer, 2004, doi:10.1007/978-0-85729-398-5.
- [2] J. B. Rawlings and D. Q. Mayne, *Model predictive control: Theory and design*. LLC: NobHill Publishing, 2009. [Online]. Available: http://jbrwww.che.wisc.edu/home/jbraw/mpc/
- [3] L. Grüne and J. Pannek, Nonlinear model predictive control. Theory and algorithms. Springer, 2017, doi:10.1007/978-3-319-46024-6.
- [4] M. Diehl, H. J. Ferreau, and N. Haverbeke, *Efficient Numerical Methods for Nonlinear MPC and Moving Horizon Estimation*. Berlin, Heidelberg: Springer Berlin Heidelberg, 2009, pp. 391–417, doi:10.1007/978-3-642-01094-1_32.
- [5] T. Ohtsuka, "A continuation/gmres method for fast computation of nonlinear receding horizon control," *Automatica*, vol. 40, no. 4, pp. 563–574, 2004. [Online]. Available: http://www.sciencedirect.com/ science/article/pii/S0005109803003637
- [6] A. Knyazev and A. Malyshev, "Continuation model predictive control on smooth manifolds," in *IFAC-PapersOnLine*. 16th IFAC Workshop on Control Applications of Optimization CAO'2015 – Garmisch-Partenkirchen, Germany, 6–9 October 2015, vol. 48, no. 25, 2015, pp. 126–131, doi:10.1016/j.ifacol.2015.11.071.
- [7] E. Hairer, C. Lubich, and G. Wanner, *Geometric numerical integration*. Structure preserving algorithms for ordinary differential equations, 2nd ed. Berlin Heidelberg: Springer-Verlag, 2006, doi:10.1007/3-540-30666-8.
- [8] Y. Shimizu, T. Ohtsuka, and M. Diehl, "A real-time algorithmfor nonlinear receding horizon control using multiple shooting and continuation/krylov method," *Int. J. Robust Nonlin. Control*, vol. 19, no. 8, pp. 919–936, 2009, doi:10.1002/rnc.1363.
- [9] A. Knyazev, Y. Fujii, and A. Malyshev, "Preconditioned continuation model predictive control," in 2015 Proceedings of the Conference on Control and its Applications, pp. 101–108. [Online]. Available: http://epubs.siam.org/doi/abs/10.1137/1.9781611974072.15
- [10] Y. Pu, M. N. Zeilinger, and C. N. Jones, "Fast alternating minimization algorithm for model predictive control," *IFAC Proceedings Volumes*, vol. 47, no. 3, pp. 11980–11986, 2014, doi:10.3182/20140824-6-ZA-1003.01432.
- [11] C. Kelley, Iterative Methods for Linear and Nonlinear Equations. Society for Industrial and Applied Mathematics (SIAM), 1995, doi:10.1137/1.9781611970944. [Online]. Available: http://epubs.siam. org/doi/abs/10.1137/1.9781611970944
- [12] A. Knyazev and A. Malyshev, "Sparse preconditioning for model predictive control," in 2016 American Control Conference (ACC), July 2016, pp. 4494–4499, doi:10.1109/ACC.2016.7526060.
- [13] , "Preconditioning for continuation model predictive control," in *IFAC-PapersOnLine, 5th IFAC Conference on Nonlinear Model Predictive Control NMPC 2015, Seville, Spain, 17–20 September 2015,* vol. 48. Elsevier, 2015, pp. 191–196, doi:10.1016/j.ifacol.2015.11.282.